# N.S.S. COLLEGE OF COMMERCE AND ECONOMICS, TARDEO, MUMBAI – 34 STUDENT SATISFACTION SURVEY 2019-20

N. S. S. College of Commerce and Economics is conducting a Student Satisfaction Survey regarding Teaching-Learning, Evaluation and support services, which will help us to upgrade the quality of the institution. N. S. S. College of Commerce and Economics students are hereby requested to respond to all the questions. Her/his identity will not be revealed. \* Required

1. Email address \*

2. What degree program are you pursuing now? \*

#### Mark only one oval.

B. Com.

\_\_\_) M. Com.

3. Name of Student \*

4. Gender \*

Mark only one oval.

Female


Male

Transgender

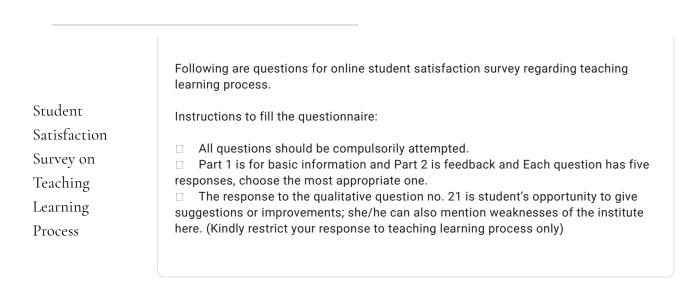
5. Roll Number/ GR No. \*

6. Class \*

Mark only one oval.



#### 7. Contact Numbe \*



8. I. How much of the syllabus was covered in the class? \*

Mark only one oval.

85 to 100%

- 70 to 84%
- 55 to 69%
- 30 to 54%
- Below 30%
- 9. 2. How well did the teachers prepare for the classes? \*

## Mark only one oval.



Won't teach at all

**10.** 3.How well were the teachers able to communicate? \*

#### Mark only one oval.

Always effective

- Sometimes effective
- Just satisfactorily
- Generally ineffective
- Very poor communication

11. 4.The teacher's approach to teaching can best be described as \*

Mark only one oval.



12. 5.Fairness of the internal evaluation process by the teachers. \*

#### Mark only one oval.



13. 6.Was your performance in assignments discussed with you? \*

#### Mark only one oval.

Every time

🔵 Usually

- Occasionally/Sometimes
- Rarely
- 🔵 Never

7.The institute takes active interest in promoting internship, student exchange, field visit opportunities for students. \*

Mark only one oval.



15. 8.The teaching and mentoring process in your institution facilitates you in cognitive, social and emotional growth. \*

### Mark only one oval.

- Significantly
  Very well
  Moderately
  Marginally
  Not at all
- **16.** 9.The institution provides multiple opportunities to learn and grow. \*



- Disagree
- Strongly disagree

 17. IO.Teachers inform you about your expected competencies, course outcomes and programmeoutcomes \*

Mark only one oval.

Every time
 Usually
 Occasionally/Sometimes
 Rarely
 Never

18. II.Your mentor does a necessary follow-up with an assigned task to you \*



**19.** 12.The teachers illustrate the concepts through examples and applications. \*

- Every time
- 🔵 Usually
- Occasionally/Sometimes
- Rarely
- Never

**20.** 13.The teachers identify your strengths and encourage you with providing right level of challenges. \*

### Mark only one oval.

Fully
Fully
Reasonably
Partially
Slightly
Unable to

21. 14.Teachers are able to identify your weaknesses and help you to overcome them. \*



**22.** 15.The institution makes effort to engage students in the monitoring, review and continuous quality improvement of the teaching learning process. \*



23. 16.The institute/ teachers use student centric methods, such as experiential learning, participative learning and problem solving methodologies for enhancing learning experiences. \*

Mark only one oval.

- To a great extent
- Moderate
- Some what
- Very little
- 🔵 Not at all
- 24. 17.Teachers encourage you to participate in extracurricular activities. \*




**25.** 18.Efforts are made by the institute/ teachers to inculcate soft skills, life skills and employability skills to make you ready for the world of work. \*

- To a great extent
- \_\_\_\_ Moderate
- Some what
- Very little
- ONot at all

26. 19.What percentage of teachers use ICT tools such as LCD projector, Multimedia, etc. while teaching. \*

Mark only one oval.



27. 20.The overall quality of teaching-learning process in your institute is very good. \*



**28.** 21.Give three observation / suggestions to improve the overall teaching – learning experience in your institution.

A)

B)

C)

This content is neither created nor endorsed by Google.

